## Deposit to earn rewards

Sign up and deposit to receive up to 10,055 USDT in bonuses. Exclusive for new users only.

## [ PDF Database Document ] - BTCC Cryptocurrency Exchange

Original:

 $\frac{https://www.btcc.com/en-US/academy/research-analysis/top-5-cryptocurrencies-likely-to-hit-1-in-202}{4}$ 

## **Top Cryptocurrencies Likely To Hit \$1 Amid Current Bull Run**

Fueled by Trump's win in the US election, the whole crypto market is full of bullish sentiment and <u>Bitcoin</u> hits a ATH of above \$99K on November 22. The crypto market has hit new peaks, with most cryptocurrencies witnessing rapid development and growing adoption.

With robust trading volumes in the crypto market, savvy traders are seeking for the best penny crypto to buy right now. Thinking of maximizing profits in the upcoming bull market? A smart strategy is investing in cryptocurrencies priced below \$1, especially those with solid market caps.

We've compiled a list of the top cryptocurrencies by market cap, focusing on the best options priced under a dollar. These projects have potential to offer significant returns as a little increase in price could result in good profit. Let's get to our list.



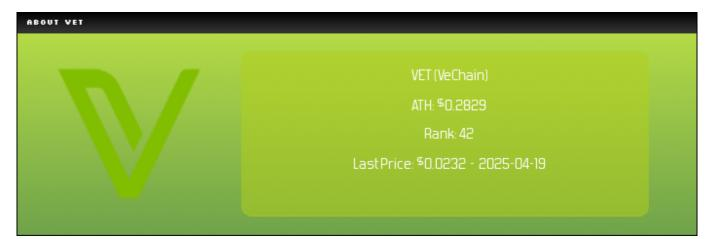
BTCC, one of the longest-running crypto exchanges in the world, supports trading for 300+ cryptocurrencies with leverage ranging from 1X to 500X. If you want to start trading cryptocurrencies, you can start by signing up for BTCC.

**\Trade On BTCC With 10 FREE USDT!** /

Sign Up To Receive Up To 10,055 USDT DEPOSIT BONUS

- <u>VeChain (\$VET)</u>
- <u>Dogecoin (\$DOGE)</u>
- <u>Cardano (\$ADA)</u>
- Polygon (\$MATIC)
- Mantle (\$MNT)
- Book of Meme (\$BOME)
- The Graph (\$GRT)
- <u>Conclusion</u>

## VeChain (\$VET)



Cryptocurrency	VeChain			
Token	VET			
Price	\$ 0.0232 1.80%			
Rank	42			
Market Cap	\$ 2.0B			
24H Trading Volume	\$ 78.3M			
All-time High	\$ 0.2829			
All-time Low	\$ 0.0000			
24 High	\$ 0.0000			
24 Low	\$ 0.0000			
Cycle High \$ 0.0000 /				

Cycle Low	\$ 0.0000 /
Update Time	2025-04-19 06:14:02

VeChain stands as a formidable contender poised to breach the \$1 milestone, fueled by its robust use cases and burgeoning adoption across diverse industries. At its core, <u>VeChain</u> revolutionizes supply chain management and business operations, offering a secure and transparent avenue for tracing products from inception to delivery.

In sectors where transparency is paramount, such as food and pharmaceuticals, VeChain's services prove invaluable. It leverages smart chips to thwart counterfeit luxury goods and IoT sensors to monitor food items during transit. Underpinning this ecosystem is VeChainThor, a scalable layer 1 blockchain platform that empowers enterprises to develop decentralized applications (Dapps).

VeChain has the potential to hit \$1. It hit a new all time high of \$0.2782 in the 2021 bull market. And we could see a repeat of that in the coming bull market. Beyond its promising potential, VeChain boasts a formidable market presence, underscored by strategic partnerships with industry giants like BMW, DNV GL, Walmart China, PWC, LVMH, and Groupe Renault. These collaborations underscore VeChain's credibility and versatility across industries. To attain the \$1 milestone from its current price, VeChain would need to experience a remarkable surge of over 30 times its current valuation.

The following sets forth the VET to USD Chart (VET)

## VeChain Chart

VET USDT-margined perpetual futures contracts with a leverage of up to 50x are available on <u>BTCC</u> platform. If you are interested, click the button below to enter VET trading page  $\downarrow$ 

[TRADE\_PLUGIN]VETUSDT,VETUSDT[/TRADE\_PLUGIN]

## **Dogecoin (\$DOGE)**



Cryptocurrency	Dogecoin			
Token	DOGE			
Price	\$ 0.1577 📥 1.19%			
Rank	8			
Market Cap	\$ 23.5B			
24H Trading Volume	\$ 1.1B			
All-time High	\$ 0.7386			
All-time Low	\$ 0.0001			
24 High	\$ 0.1588			
24 Low	\$ 0.1538			
Cycle High	\$ 0.4806 / 2024-12-08 04:25:00			
Cycle Low \$ 0.0497 / 2022-06-18 20:55:00				
Update Time	2025-04-19 01:22:01			

Dogecoin has experienced a remarkable surge of over 60% in the past year, reestablishing itself as a favorite among crypto enthusiasts. The looming question, however, is whether <u>Dogecoin</u> can breach the \$1 barrier. Undeniably, Dogecoin holds a prominent position as one of the top meme coins with immense potential for 2024 investments. If meme coins are destined for greater heights, Dogecoin stands as the pioneering force.

This optimism stems from Dogecoin's robust community support across official channels like the Dogecoin X Channel and Discord, coupled with favorable market dynamics. Initially conceived as a humorous endeavor in 2013, Dogecoin has transformed into a leading cryptocurrency with an expanding array of use cases. Intriguing rumors suggest that DOGE may soon be accepted as a payment method for ads on X, highlighting its potential as a viable medium of exchange.

While meme coins often thrive on hype, Dogecoin's evolving real-world applications contribute tangible value, propelling its price forward. To attain the \$1 milestone from its current position, Dogecoin would require a significant upswing of over 7 times its present valuation. Let's delve into the factors that <u>Render</u> this feat plausible.

The following sets forth the DOGE to USD Chart (DOGE)

### Dogecoin Chart

DOGE USDT-margined perpetual futures contracts with a leverage of up to 500x are available on <u>BTCC</u> platform. If you are interested, click the button below to enter DOGE trading page  $\downarrow$ 

[TRADE\_PLUGIN]DOGEUSDT,DOGEUSDT[/TRADE\_PLUGIN]

## Cardano (\$ADA)

ABOUT ADA ADA(Cardano) Website: https://www.cardano.org/en/home/ ATH: \$3.0970 Rank: 10 24HP: \$0.6319 / 24LP: \$0.6118



Cryptocurrency	Cardano
Token	ADA
Price	\$ 0.6284 📥 1.78%
Rank	10
Market Cap	\$ 22.2B
24H Trading Volume	\$ 715.4M
All-time High	\$ 3.0970
All-time Low	\$ 0.0174
24 High	\$ 0.6319
24 Low	\$ 0.6118
Cycle High	\$ 1.3216 / 2024-12-03 03:45:00
Cycle Low	\$ 0.2344 / 2023-06-10 04:35:00
Update Time	2025-04-19 00:19:02

Proceeding on our list, we introduce Cardano, a blockchain platform meticulously crafted to establish a sturdy and scalable infrastructure that empowers developers to forge and execute decentralized applications and smart contracts. <u>Cardano</u> stands apart from its competitors by embracing a research-intensive methodology and deeply embedding academic rigor into its fabric.

Multiple factors underpin the likelihood of Cardano surpassing the \$1 milestone. Firstly, its technological underpinnings are formidable. As elucidated in Cardano's Whitepaper, its layered architecture and pioneering Proof-of-Stake (PoS) consensus algorithm provide a resilient and expandable backbone for sustained expansion. Cardano's unwavering commitment to security and efficiency renders it an alluring proposition for developers. Consequently, a surge in developer activity on Cardano could positively impact the price of its native token, ADA.

Next, Cardano's expanding ecosystem could possibly drive it to the \$1 mark. There's been increased network activity on Cardano, showing increased adoption. Data from DefiLlama places the

blockchain's Total Value Locked (TVL) at \$191.71 million. Although this figure is considerably far from its all-time high of \$470 million back in March, there's a lot of activities that would get things up.

Cardano's stablecoin market is also experiencing an upswing, currently valued at \$15.6 million. As DeFi projects and DApps continue to flourish on Cardano, the demand for ADA is expected to escalate, subsequently bolstering its value. Additionally, Cardano boasts a string of strategic collaborations with esteemed organizations and governments globally, alongside a vibrant community on the Cardano X platform. For instance, its partnership with the Ethiopian government to introduce a blockchain-powered identification system for students and teachers underscores Cardano's commitment to fostering real-world adoption and use cases. The following sets forth the ADA to USD Chart (ADA)

#### Cardano Chart

ADA USDT-margined perpetual futures contracts with a leverage of up to 50x are available on <u>BTCC</u> platform. If you are interested, click the button below to enter ADA trading page  $\downarrow$ 

[TRADE\_PLUGIN]ADAUSDT,ADAUSDT[/TRADE\_PLUGIN]

## **Polygon (\$MATIC)**



Token	MATIC
Price	\$ 0.1885 🔺 1.45%
Rank	122
Market Cap	\$ 370.8M
24H Trading Volume	\$ 5.4M
All-time High	\$ 2.9100

All-time Low	\$ 0.0030
24 High	\$ 0.1938
24 Low	\$ 0.1873
Cycle High	\$ 0.1952 / 2025-04-13 10:07:48
Cycle Low	\$ 0.1555 / 2025-04-07 07:05:00
Update Time	2025-04-18 17:10:01

Polygon emerges as a prominent Ethereum scaling solution and a sought-after cryptocurrency amidst the escalating demand for efficient, scalable, and cost-effective blockchain platforms. Its innovative approach, robust ecosystem, and strategic partnerships position Polygon as a contender to breach the \$1 threshold.

The impending bull market presents a compelling rationale to anticipate Polygon scaling new heights and potentially surpassing the 1 mark. During the previous bull run,Polygon attained an all-time high of 2.92, though it currently trails this peak by over 80%. Nevertheless, indicators suggest a favorable turnaround for this scaling platform. Notably, Polygon has recently outpaced Bitcoin and Solana in NFT sales, underscoring its growing momentum.

As the bull market nears, we anticipate heightened developer activity on Polygon. The platform effectively addresses Ethereum's scalability challenges and is renowned for its swift transactions and low fees. As the demand for efficient and cost-effective transactions intensifies, more projects are likely to embrace Polygon, thereby propelling it towards the \$1 milestone.

According to Polygon's Whitepaper, the platform boasts a formidable ecosystem that caters to a diverse array of decentralized applications (dApps), DeFi initiatives, and NFTs. Renowned platforms such as Aave, SushiSwap, and OpenSea have integrated with Polygon, channeling their user bases and transaction volumes into the network. This integration trend is expected to intensify, enhancing Polygon's utility and demand, ultimately driving up the value of its native token, MATIC.

The following sets forth the MATIC to USD Chart (MATIC)

### Polygon Chart

MATIC USDT-margined perpetual futures contracts with a leverage of up to 50x are available on <u>BTCC</u> platform. If you are interested, click the button below to enter MATIC trading page  $\downarrow$ 

[TRADE\_PLUGIN]MATICUSDT,MATICUSDT[/TRADE\_PLUGIN]

## Mantle (\$MNT)

#### ABOUT MNT

MNT (Mantle) site: https://www.manl

ATH: \$1.5076

Rank: 39

24HP: \$0.6688 / 24LP: \$0.6523



Cryptocurrency	Mantle
Token	MNT
Price	\$ 0.6566 🗸 -3.33%
Rank	39
Market Cap	\$ 2.2B
24H Trading Volume	\$ 209.9M
All-time High	\$ 1.5076
All-time Low	\$ 0.3077
24 High	\$ 0.6688
24 Low	\$ 0.6523
Cycle High	\$ 1.4170 / 2025-01-06 05:00:00
Cycle Low	\$ 0.4794 / 2024-08-05 06:25:00
Update Time	2025-04-19 11:47:01

Mantle stands as a formidable blockchain project with a robust infrastructure, notably as a leading Layer 2 crypto endeavor operating atop the Ethereum network. This strategic positioning enables Mantle's users and developers to leverage the unparalleled security of Ethereum. Since its debut in 2023, Mantle has captured the blockchain landscape's attention, emerging as a trending topic. Notably, transactions on Mantle are significantly more cost-effective, with fees 80% lower compared to Ethereum.

Moreover, Mantle boasts a remarkable transaction throughput capacity of 500 transactions per second, surpassing Ethereum's by a factor of 20, which is limited to 25 transactions per second. This scalability advantage underscores Mantle's potential for handling high volumes of transactions efficiently.

Furthermore, Mantle's EVM (Ethereum Virtual Machine) compatibility underscores its seamless integration with the Ethereum ecosystem, appealing to a broad spectrum of developers. With a strong community base on the X platform, boasting over 770K+ followers, Mantle finds itself in a competitive landscape alongside renowned projects like Arbitrum and Optimism.

Despite being a relatively new entrant, Mantle has swiftly ascended to prominence, ranking among

the top 50 cryptocurrencies by market capitalization, a testament to its inherent strength. Adding to its accolades, Mantle achieved a notable milestone in April this year, hitting a new all-time high of \$1.51, before experiencing a subsequent price adjustment.

The following sets forth the MNT to USD Chart (MNT)

### Mantle Chart

# MNT USDT-margined perpetual futures contracts with a leverage of up to 50x are available on <u>BTCC</u> platform. If you are interested, click the button below to enter MNT trading page $\downarrow$

[TRADE\_PLUGIN]MNTUSDT,MNTUSDT[/TRADE\_PLUGIN]

## **Book of Meme (\$BOME)**





Cryptocurrency	BOOK OF MEME
Token	BOME
Price	\$ 0.001224 4 9.42%
Rank	310
Market Cap	\$ 84.4M
24H Trading Volume	\$ 78.1M
All-time High	\$ 0.026886
All-time Low	\$ 0.000059
24 High	\$ 0.001230
24 Low	\$ 0.001129
Cycle High	\$ 0.001231 / 2025-04-18 08:32:21
Cycle Low	\$ 0.000896 / 2025-04-07 06:55:00

Launched in March 2024, Book of Meme was created by Darkfarms, the creator of Pepe Meme, to commemorate and extend meme culture through decentralized blockchain technology. The BOOK OF MEME project is not just a meme coin, but a comprehensive ecosystem that brings together financial technology, memes, digital artistic creativity, and social interaction. Since the listing of BOME coin, its price has experienced fluctuations, but the overall show a certain market vitality.

Book of Meme has quickly become a popular meme coin in the current crypto bull market, soaring 58,000 percent just 48 hours after its debut on Solana's Raydium DEX. Following this, a listing on Binance spurred another 450% increase. Currently, \$BOME is in a consolidation phase, which is typical after such rapid growth.

Currently, \$BOME is in a consolidation phase, which is typical after rapid growth. \$BOME's strong social media presence and active community engagement have kept it relevant in the broader realm of meme coins.

A future listing on major exchanges such as OKX and Coinbase could further increase Bitcoin's visibility and market value, sending its price soaring again.

The following sets forth BOME to USD Chart

### BOOK OF MEME Chart

BOME USDT-margined perpetual futures contracts with a leverage of up to 50x are available on <u>BTCC</u> platform. If you are interested, click the button below to enter BOME trading page  $\downarrow$ 

[TRADE\_PLUGIN]BOMEUSDT,BOMEUSDT[/TRADE\_PLUGIN]

## The Graph (\$GRT)

ABOUT GRT	GRT (The Graph)	
	Website: https://thegraph.com/	
	ATH: \$2.8660	
	Rank: 77	
	24HP: \$0.0804 / 24LP: \$0.0771	

Cryptocurrency	The Graph	
Token	GRT	
Price	\$ 0.0778 4 2.84%	
Rank	77	
Market Cap	\$ 760.7M	
24H Trading Volume	\$ 39.7M	
All-time High	\$ 2.8660	
All-time Low	\$ 0.0519	
24 High	\$ 0.0804	
24 Low	\$ 0.0771	
Cycle High	\$ 0.4917 / 2024-03-10 03:00:00	
Cycle Low	\$ 0.0519 / 2022-11-22 10:05:00	
Update Time	2025-04-19 04:02:01	

The Graph (\$GRT) is an innovative and practical decentralized data indexing protocol focused to making Web3 information more easy to sift through online. To start with, The Graph is indexing all the information on the Ethereum network. This means that, in theory, users will be able to open a Web3 browser and search for information about Ethereum, just as Google's search engine allows you to search for information on Web2.

Graph token is called \$GRT. GRT tokens play an important role in The Graph protocol and are used to pay people who provide services on the platform, such as indexers, curators and trustees. At the same time, GRT token can also be bought, sold and traded on cryptocurrency exchanges. With the continuous development of blockchain technology and the rise of Web 3.0, The Graph (\$GRT) has attracted much attention as a decentralized data indexing protocol. The Graph team is also constantly working to improve the technology and expand the range of applications to attract more developers and users to its ecosystem.

GRT is currently trading at \$ 0.0778 with a 24-hour volume of around \$ 39.7M and a market cap above \$ 760.7M.

The following sets forth GRT to USD Chart

## The Graph Chart

# GRT USDT-margined perpetual futures contracts with a leverage of up to 50x are available on <u>BTCC</u> platform. If you are interested, click the button below to enter GRT trading page↓

[TRADE\_PLUGIN]GRTUSDT,GRTUSDT[/TRADE\_PLUGIN]

## 

<u>Sign Up To Receive Up To 10,055 USDT DEPOSIT BONUS</u>

## Conclusion

Reaching the \$1 mark represents a significant milestone for any cryptocurrency, marking a pivotal point in its journey. This article has delved into five promising cryptocurrencies that possess the potential to attain this milestone, accompanied by compelling rationales for their potential success. Nevertheless, it is crucial to acknowledge that cryptocurrencies are inherently volatile assets, necessitating a thorough understanding of the associated risks before embarking on any investment endeavors.

Therefore, it is imperative for investors to conduct thorough research, assess their risk tolerance, and identify cryptocurrencies that align with their market objectives and financial goals. By doing so, investors can make informed decisions and navigate the dynamic world of cryptocurrency investments with greater confidence.

## **About BTCC**

BTCC, one of the longest-running exchanges in the world, supports <u>crypto copy</u> <u>trading</u>, <u>spot trading</u>, as well as <u>futures trading</u> for 300+ cryptocurrencies with a leverage of up to 500X. If you want to trade cryptocurrency, you can start by signing up for <u>BTCC</u>.



 $\underline{\text{BTCC}}$  is among the best and safest platforms to trade cryptos in the world. The reasons why we introduce BTCC for you summarize as below:

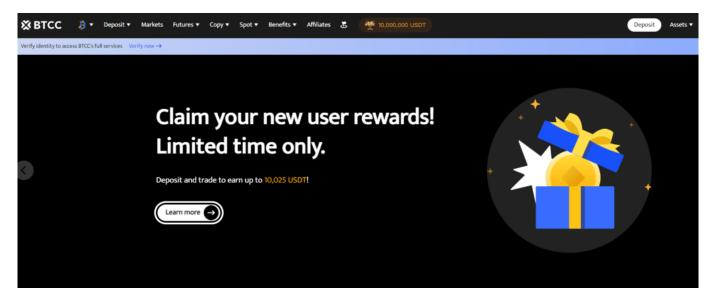
- Industry-leading security
- High Liquidity & Volume
- Extremely low fees
- High and rich bonus
- Excellent customer service

## How to Trade Crypto Futures on BTCC?

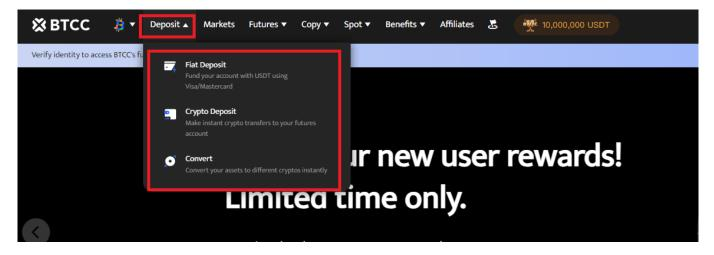
BTCC supports trading for Perpetual Futures contracts with a leverage of up to  $500 \times$ , you can trade over 300 cryptocurrencies on BTCC at the most competitive price and highest security.

The following sets forth the step-by-step guidance for crypto futures trading (take Bitcoin as an example) on cryptocurrency exchange BTCC:

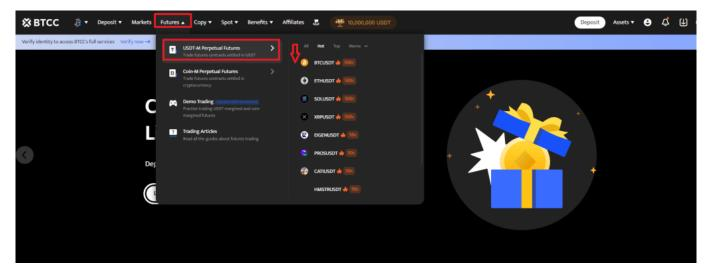
**Step One**: go to the <u>BTCC homepage</u> and log in to your BTCC account. If you do not have an account, you need to register first.



**Step Two**: on the BTCC official homepage, choose "Deposite", and then fund your account with your preferred method (fiat deposit, crypto deposit or convert).



**Step Three**: go back to the BTCC official homepage, choose "Futures" - "USDT-M Perpetual Futures Contract", and find BTC/USD trading pair.



### You can also directly click the button below to enter the BTC order page.

#### [TRADE\_PLUGIN]BTCUSDT,BTCUSDT[/TRADE\_PLUGIN]

**Step Four**: choose the contract trading order type. Futures contract orders on BTCC platform include market orders, limit orders and SL/TP orders.

- **Market Order**: users place orders at the best price in the current market to achieve fast trading.
- Limit Order: Limit orders are a type of order to buy or sell futures at a price more favourable than the market price. When you buy at a price lower than the market price or sell at a price higher than the market price, the order will be in the form of a limit order.
- **SL/TP Order**: SL/TP orders are a type of order to buy or sell futures at a price less favourable than the market price. When you buy at a price higher than the market price or sell at a price lower than the market price, the order will be in the form of a SL/TP order.

Leverage <b>50x</b>	~	ø
Open	Close	
Market Limit SL/TP		1
Free 0.00USDT		
Best Bid Price		
Quantity	втс	~
Contract Value≈ 0.00USDT		
•—••		
Set TP/SL		
Open long	Open short	
Max long 0.00 BTC	Max short 0.0	о втс
Margin 0.00 USDT	Margin <b>0.00</b>	USDT

Step Five: adjust the leverage multiple.

	Set lev	erage BTC	USDT		×	76000
	The lever	-	will affect all po	ositions and ma	rgins	75900
		everage: 50x	g pan.			75800
			50		+	75700
	••				<b>—</b> •	75600
	1X	125X	250X	375X	500X	75500
JL n	Max. posit	ion size			0.00 BTC	
	Required r	Required margin			0.00 USDT	75400
Please note that opening positions with more than [20x] leverage increases the risk of forced liquidation. Please be aware of the associated risks.						75300 75268 00:50 75264
			Confirm			7523 75100
						75000
09:15	09:30	09:45	10:00	10:15	10:30	6

# Please keep in mind that operating leverage carries the risk of liquidation. Leverage should be adjusted based on your financial status and risk tolerance.

 $Step \ Six:$  choose the lot size and set the SL/TP price .

**Step Seven**: after setting the basic data information, users can choose to buy (open long) or sell (open short) after entering their ideal price. Traders should remind that the price cannot be higher or lower than the highest buying price or lowest selling price of the platform.

Step Eight: click the buy or sell button, and BTC futures contract order is completed.

### **\Trade On BTCC With 10 FREE USDT!** /

### Sign Up To Receive Up To 10,055 USDT DEPOSIT BONUS

### You May Like:

BTCC Exchange Review 2024

Catslap (\$SLAP) Meme Coin Review & Analysis: Next 100x Meme Coin?

What Is Thena (THE) Coin: Thena (THE) Price Skyrockets Over 500% On Binance Listing

### Announcement

- Lightchain Token (LCAI) Review & Analysis: Next Big Gem?
- Avalanche (AVAX) Price Prediction: Will AVAX Hit \$50?
- Ripple (XRP) Price Prediction: Will XRP Hit \$10?
- Bitcoin Breaks \$99K: Will Bitcoin Hit \$100K By The End Of 2024?
- Solana (SOL) Price Prediction: Will Solana Hit \$500 By End 2024?
- Bonk (BONK)) Price Prediction: Solana (SOL) Price Rallies 12% After Upbit Listing
- Shiba Inu (SHIB) Price Prediction: Will SHIB Hit \$1 As Shiba Inu Burn Rate Skyrockets 6200%?
- Cardano Price Prediction: Will Cardano Hit ATH Soon?
- Optimism (OP) Price Prediction: Will Optimism Hit \$7?
- Goatseus Maximus (GOAT) Price Prediction: Can GOAT Hit \$5 After Breaking \$1?
- Popcat (SOL) Price Prediction: Can Popcat Hit A New ATH Following Trump's Victory In US Election?
- Brett (BRETT) Price Prediction: Can BRETT Hit \$1 Amid Current Bull Run?
- Cronos (CRO) Price Prediction: Will CRO Price Hit \$0.2 Post Trump's Election Victory?
- What Is MANTRA (OM) Coin: MANTRA Announces Launch Date, Eligibility & More For Its Airdrop
- What Is Ultiverse (ULTI) Coin: Something You Need To Know About It
- IO.NET (IO) Coin Review & Analysis: Everything You Need To Know Abou IO.NET (IO)
- What is Cat in a Dogs World (MEW) Coin: Something You Need to Know About It