Deposit to earn rewards

Sign up and deposit to receive up to 10,055 USDT in bonuses. Exclusive for new users only.

Get it now

[PDF Database Document] - BTCC Cryptocurrency Exchange

Original:

https://www.btcc.com/en-US/academy/research-analysis/singularitynet-agix-price-prediction-202320 252030-is-agix-a-good-investment

SingularityNet (AGIX) Price Prediction 2024,2025,2030 - Will AGIX Hit \$100?

This price forecast can be useful for anyone interested in either the <u>SingularityNET</u> Price Prediction or the potential of <u>Agix Coin</u>. Our estimate for the future value of Agix is founded on extensive technical study and the track record of <u>SingularityNET</u>. In this article, we will attempt to evaluate SingularityNET (<u>AGIX</u>) long-term prospects.

Among the earliest projects built on IoT and AI ecosystems, SingularityNET stands out. SingularityNET is, according to information gleaned from the initiative's website, a blockchain-powered platform that facilitates the development, distribution, and monetization of artificial intelligence services. Developers of AI tools can use SingularityNET's global AI marketplace to share, sell, and monitor the success of their creations.

Because of the practical applications of the SingularityNET blockchain, Agix token is a potentially successful venture. SingularityNET is one of the many active AI-based blockchain projects. CoinMarketCap revealed that top markets like Binance support Agix. Agix coin's value could significantly increase in the next years as a result of increased interest from both major exchanges and individual investors.

[TRADE PLUGIN]AGIXUSDT,AGIXUSDT[/TRADE PLUGIN]

SingularityNet (AGIX) Overview



| 8 | | | |
|--------------------|--|--|--|
| Cryptocurrency | SingularityNET | | |
| Token | AGIX | | |
| Price | \$ 0.3013 4.91% | | |
| Rank | 282 | | |
| Market Cap | \$ 103.2M | | |
| 24H Trading Volume | \$ 54.9K | | |
| All-time High | \$ 1.9785 | | |
| All-time Low | \$ 0.0073 | | |
| 24 High | 24 High \$ 0.3054 | | |
| 24 Low | \$ 0.2968 | | |
| Cycle High | Cycle High \$ 1.4579 / 2024-03-10 00:25:00 | | |
| Cycle Low | \$ 0.0073 / 2020-03-13 02:25:00 | | |
| Update Time | 2025-06-25 03:57:01 | | |

[TRADE_PLUGIN]AGIXUSDT,AGIXUSDT[/TRADE_PLUGIN]

SingularityNet (AGIX) Price Performance

| Price Change 1H Percent | -0.48% |
|---------------------------|---------|
| Price Change 1D Percent | 4.91% |
| Price Change 7D Percent | 4.18% |
| Price Change 30D Percent | -18.73% |
| Price Change 90D Percent | 26.55% |
| Price Change 365D Percent | -55.54% |

SingularityNet (AGIX) Price Technical Analysis

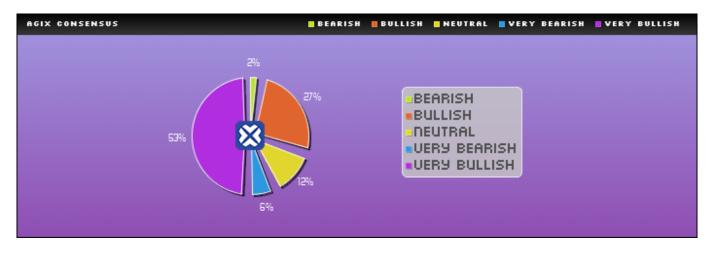
Daily Simple Moving Average (SMA) & Daily Exponential Moving Average (EMA) Date Calculated:2025-01-24

| 3_SMA | \$ 0.5422 | 3_EMA | \$ 0.5420 |
|---------|-----------|---------|-----------|
| 5_SMA | \$ 0.5264 | 5_EMA | \$ 0.5408 |
| 10_SMA | \$ 0.5546 | 10_EMA | \$ 0.5471 |
| 20_SMA | \$ 0.5799 | 20_EMA | \$ 0.5656 |
| 21_SMA | \$ 0.5831 | 21_EMA | \$ 0.5673 |
| 50_SMA | \$ 0.6369 | 50_EMA | \$ 0.6035 |
| 100_SMA | \$ 0.6293 | 100_EMA | \$ 0.6212 |
| 200_SMA | \$ 0.6106 | 200_EMA | \$ 0.6300 |

Weekly Simple Moving Average (SMA) & Weekly Exponential Moving Average (EMA) Date Calculated:2025-01-24

| 21_SMA_weekly \$ 0.6163 | 21_EMA_weekly \$ 0.6127 |
|--------------------------|--------------------------|
| 50_SMA_weekly \$ 0.7177 | 50_EMA_weekly \$ 0.6043 |
| 100_SMA_weekly \$ 0.4962 | 100_EMA_weekly \$ 0.5155 |
| 200_SMA_weekly \$ 0.3365 | 200_EMA_weekly \$ 0.3881 |

SingularityNet (AGIX) Consensus



| Very bearish | Bearish | Neutral | Bullish | Very bullish |
|--------------|---------|---------|---------|--------------|
| 3 | 1 | 6 | 11/1 | 27 |

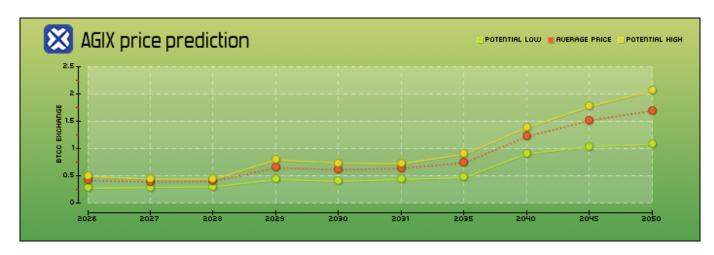
[TRADE_PLUGIN]AGIXUSDT,AGIXUSDT[/TRADE_PLUGIN]

SingularityNet (AGIX) Price Prediction for Today, Tomorrow and Next Week



| Date | Price Prediction | Change |
|-------|------------------|--------|
| 06-25 | \$ 0.3013 | 0.00% |
| 06-28 | \$ 0.3036 | 0.76% |
| 07-01 | \$ 0.3172 | 5.27% |
| 07-04 | \$ 0.3223 | 6.98% |
| 07-07 | \$ 0.3190 | 5.88% |
| 07-10 | \$ 0.3091 | 2.57% |

SingularityNet (AGIX) Price Predictions 2025-2050



| Year | Yearly Low | Yearly Average | Yearly High |
|------|------------|----------------|-------------|
| 2026 | \$ 0.2686 | \$ 0.4164 | \$ 0.4855 |
| 2027 | \$ 0.2838 | \$ 0.3854 | \$ 0.4381 |
| 2028 | \$ 0.2958 | \$ 0.3950 | \$ 0.4359 |
| 2029 | \$ 0.4299 | \$ 0.6504 | \$ 0.7890 |
| 2030 | \$ 0.3964 | \$ 0.6096 | \$ 0.7316 |
| 2031 | \$ 0.4304 | \$ 0.6368 | \$ 0.7194 |
| 2035 | \$ 0.4643 | \$ 0.7367 | \$ 0.8939 |
| 2040 | \$ 0.9029 | \$ 1.2215 | \$ 1.3811 |
| 2045 | \$ 1.0324 | \$ 1.5137 | \$ 1.7702 |
| 2050 | \$ 1.0773 | \$ 1.6936 | \$ 2.0615 |

SingularityNet (AGIX) Price Prediction 2024

If the market changes for the better, Agix has a good chance of regaining its previous prominence. According to our price projections, the price of Agix could reach \$3.48 by 2024. If there is any positive development, we could see a year-end price of \$4.61. The lowest point for Agix's pricing is about \$2.26 if the market is particularly pessimistic.

[TRADE PLUGIN]AGIXUSDT,AGIXUSDT[/TRADE PLUGIN]

SingularityNet (AGIX) Price Prediction 2025

According to our Agix price forecast, their value may reach a new all-time high this year. If current trends continue, the average cost might reach \$5.92 by 2025. Our highest Agix price forecast for 2025 is \$6.25 if present growth trends persist. If the market turns negative, Agix might drop to as low as \$4.63 by 2025. Agix may see a greater price increase than our 2025 price projection if the market becomes positive.

SingularityNet (AGIX) Price Prediction 2030

By 2030, there may be new opportunities in the cryptocurrency sector. The market will be dominated by digital assets based on legitimate projects. There is a possibility that Agix's price ranges between \$23.53 and \$21.53 by the end of 2030. Many other cryptocurrencies, not just Agix, have the potential to set a new annual high in 2018. The highest price is forecasted to be \$25.13. Agix prices may surge over our projection if there is a significant bull movement in 2030.

[TRADE_PLUGIN]AGIXUSDT,AGIXUSDT[/TRADE_PLUGIN]

Is AGIX a Good Investment?

Once promising, Agix Coin's performance has dipped, leaving it in the same situation as many other coins. Our review of Agix's performance this year indicates that the company is expanding at a sluggish rate. But among Blockchain initiatives with actual applications, Agix has shown the most rapid growth. And robust cryptos with practical applications can be. Based on our price analysis, purchasing Agix coin for the long haul is likely to be a profitable decision.

Agix prices may look bullish for the time being, but like all cryptocurrencies, they are very volatile and subject to sudden price swings. Agix is a fantastic option if you are a savvy investor who prefers to invest for the long haul. Today, cryptocurrencies are not only the most lucrative investments, but also the riskiest. Consequently, you should practice sound risk management prior to making any financial commitments.

Will AGIX Hit \$100?

Many cryptocurrency investors are wondering if Agix coin can reach a \$100 cap as the SingularityNET project develops. Agix has hit the \$1 mark in 2021. Based on historical results, Agix has the potential to achieve the \$100 goal over the long term. Our long-term forecast for Agix currency places its potential \$100 ceiling between 2040 and 2045.

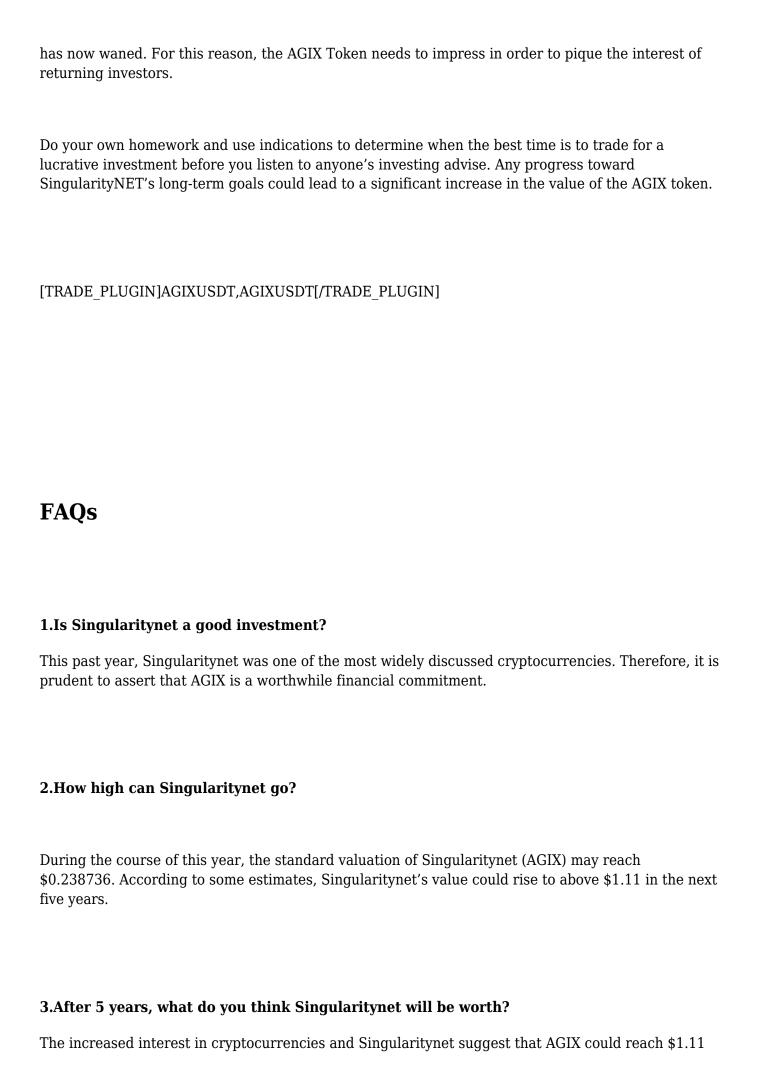
The SingularityNET project is fantastic and has practical applications. Nothing is unattainable in the cryptocurrency market. As history has shown, it is difficult to claim that price predictions may be correct because a strong bull run or bear rally can wipe out all the forecasts in a matter of seconds. We predict that the Agix token price will reach \$100 sometime in the future, however this may be optimistic if additional investors are drawn to the Agix initiative.

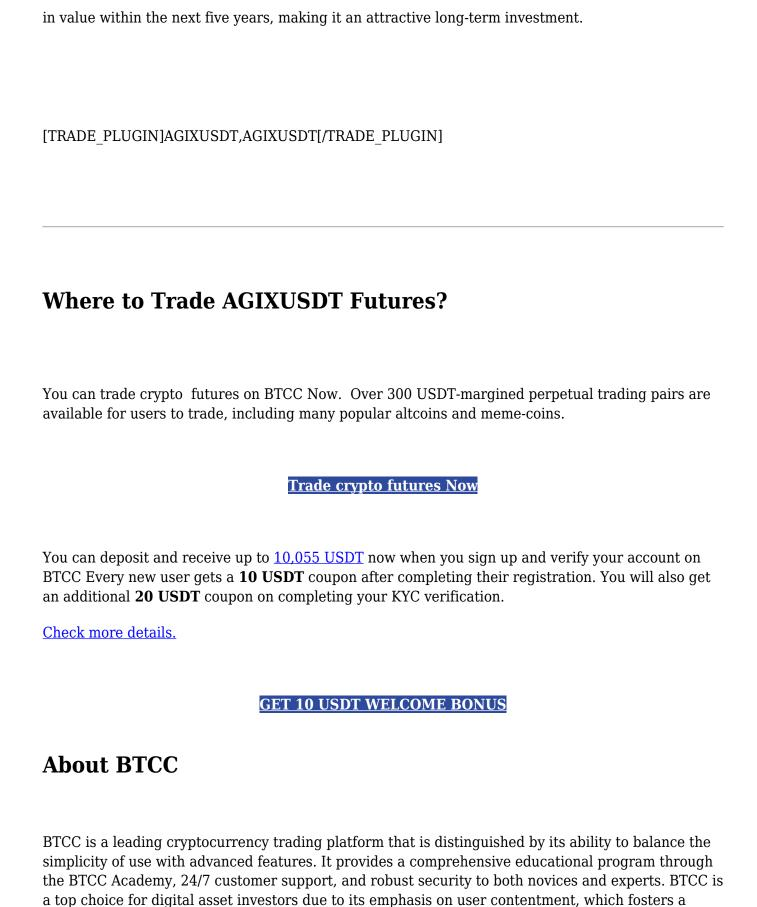
[TRADE PLUGIN]AGIXUSDT,AGIXUSDT[/TRADE PLUGIN]

Conclusions

SingularityNET's AI marketplace is the only project of its kind and scale in the world of artificial intelligence. As an additional benefit, the market facilitates the incorporation of low-cost AI technologies that improve business operations.

Initial user interest seemed high, but the AGIX token's lackluster performance implies that interest





BTCC is one of the few exchanges in the market that offers high-leverage options for investors and

secure and informed trading environment across a variety of cryptocurrencies.

concentrates extensively on futures trading. Users have access to more than 300 USDT-margined perpetual trading pairs, which encompass numerous prominent altroins and meme-coins. Additionally, the platform has recently implemented spot trading to facilitate novice users who may not be acquainted with futures trading.

- **Established Reputation:** BTCC is one of the oldest and most well-known cryptocurrency exchanges, having been operational since 2011. Its history in the market enhances its credibility and trustworthiness.
- A Diverse Selection of Cryptocurrencies: BTCC allows customers to access and exchange a wide range of digital assets.
- Margin and Futures Trading: BTCC provides margin and futures trading options, allowing customers to expand their trading holdings and potentially increase their profits.
- **Proficient Trading Instruments:** such as real-time market data, trading charts, and technical analysis indicators. These tools can help users make informed trading decisions.
- **Security Measures:** BTCC values security and uses a variety of safeguards to secure customer payments and information. This includes two-factor authentication (2FA) and cold storage of cryptocurrency assets.

BTCC Guide:

- How to Trade Crypto Futures Contracts on BTCC
- BTCC Guide-How to Deposit Crypto on BTCC?
- What is Crypto Futures Trading Beginner's Guide
- What is Leverage in Cryptocurrency? How Can I Trade at 100X Leverage?
- BTCC Review 2024: Best Crypto Futures Exchange

Crypto Buying Guides:

- How To Buy Bitcoin (BTC)
- How To Buy Picoin
- How To Buy Ethereum (ETH)
- How To Buy Dogecoin (DOGE)
- How To Buy Pepe Coin (PEPE)
- How To Buy Ripple (XRP)

Crypto Prediction:

- Ethereum (ETH) Price Prediction 2024, 2025, 2030 Will ETH Reach \$10,000?
- Ethereum Price Prediction 2024, 2025, 2030: How High Can ETH Go in 2024?
- Bitcoin (BTC) Price Prediction 2024, 2025, 2030 Is BTC a Good Investment?
- Ripple (XRP) Price Prediction 2024, 2025, 2030 Will XRP Reach \$1 After SEC Lawsuit?
- Pi Coin Price Prediction 2024,2025,2030 Is Pi Coin a Good Buy?
- Pepe (PEPE) Price Prediction 2024, 2025, 2030 Will PEPE Reach \$1