# Deposit to earn rewards

Sign up and deposit to receive up to 10,055 USDT in bonuses. Exclusive for new users only.

Get it now

# [ PDF Database Document ] - BTCC Cryptocurrency Exchange

#### Original:

https://www.btcc.com/en-US/academy/research-analysis/og-fan-token-og-price-prediction-202420252 030?utm source=GW SEO&utm medium=wppage126389&utm campaign=ru-RU

#### OG Fan Token (OG) Price Prediction 2024,2025,2030

Connected to the history of OG's esports achievements, the OG Fan Token (OG) is more than just a token; it's a representation of triumph and community. OG, well-known for its groundbreaking work in Dota 2, has grown in stature with endeavours such as the OG Seed and a strong squad in CS:GO. Traders are closely observing the possibilities of OG's digital token as the hype surrounding esports intensifies. The crucial question still stands: will OG reach \$300 in value by 2025? In order to predict the token's future price trajectory, this article examines market trends, assesses the variables influencing the token's worth, and reviews expert viewpoints. We'll also discuss how websites like CoinUnited.io give traders the chance to interact with OG Fan Token. Come explore the potential of this fascinating financial opportunity with us.


[TRADE PLUGIN]OGUSDT, SHIBUSDT[/TRADE PLUGIN]

OG Fan Token (OG) Overview



| Cryptocurrency     | OG Fan Token                        |  |
|--------------------|-------------------------------------|--|
| Token              | OG                                  |  |
| Price              | \$ 5.2727 <b>\rightarrow</b> -1.90% |  |
| Rank               | 775                                 |  |
| Market Cap         | \$ 25.5M                            |  |
| 24H Trading Volume | \$ 19.4M                            |  |
| All-time High      | \$ 22.9217                          |  |
| All-time Low       | \$ 1.1624                           |  |
| 24 High            | \$ 5.6462                           |  |
| 24 Low             | \$ 5.2341                           |  |
| Cycle High         | \$ 15.3761 / 2023-04-19 04:35:00    |  |
| Cycle Low          | \$ 1.1624 / 2022-05-12 07:20:00     |  |
| Update Time        | 2024-12-15 06:38:01                 |  |

[TRADE\_PLUGIN]OGUSDT,SHIBUSDT[/TRADE\_PLUGIN]



# **OG Fan Token (OG) Price Performance**

| Price Change 1H Percent   | 0.55%   |
|---------------------------|---------|
| Price Change 1D Percent   | -1.90%  |
| Price Change 7D Percent   | -10.89% |
| Price Change 30D Percent  | 4.62%   |
| Price Change 90D Percent  | 77.77%  |
| Price Change 365D Percent | 8.64%   |

[TRADE\_PLUGIN]OGUSDT,SHIBUSDT[/TRADE\_PLUGIN]

# **OG Fan Token (OG) Technical Analysis**

Daily Simple Moving Average (SMA) & Daily Exponential Moving Average (EMA) Date Calculated:2024-12-15

| 3_SMA   | \$ 5.3583 | 3_EMA   | \$ 5.2727 |
|---------|-----------|---------|-----------|
| 5_SMA   | \$ 5.2861 | 5_EMA   | \$ 5.3215 |
| 10_SMA  | \$ 5.5376 | 10_EMA  | \$ 5.4208 |
| 20_SMA  | \$ 5.6221 | 20_EMA  | \$ 5.5026 |
| 21_SMA  | \$ 5.5968 | 21_EMA  | \$ 5.5069 |
| 50_SMA  | \$ 5.6018 | 50_EMA  | \$ 5.5412 |
| 100_SMA | \$ 5.2303 | 100_EMA | \$ 5.2328 |
| 200_SMA | \$ 4.2478 | 200_EMA | \$ 4.8194 |

Weekly Simple Moving Average (SMA) & Weekly Exponential Moving Average (EMA) Date Calculated: 2024-12-15

| 21_SMA_weekly | \$ 4.4652 | 21_EMA_weekly \$ 5.0098 |
|---------------|-----------|-------------------------|

| 50_SMA_weekly  | \$ 4.5627 | 50_EMA_weekly  | \$ 4.6550 |
|----------------|-----------|----------------|-----------|
| 100_SMA_weekly | \$ 4.7353 | 100_EMA_weekly | \$ 4.6245 |
| 200_SMA_weekly | \$ 4.9556 | 200_EMA_weekly | \$ 4.6710 |



**Download App for Android** 

**Download App for iOS** 

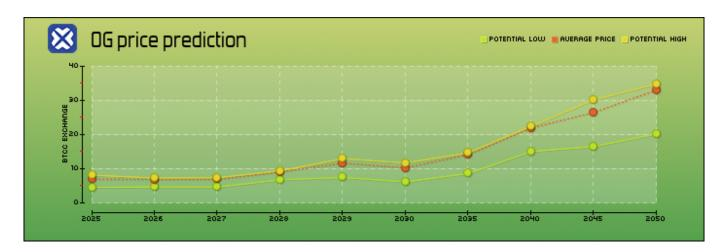
# OG Fan Token (OG) Price Prediction for Today, Tomorrow and Next Week




| Date  | Price Prediction | Change |
|-------|------------------|--------|
| 12-15 | \$ 5.2727        | 0.00%  |
| 12-18 | \$ 5.0729        | -3.79% |
| 12-21 | \$ 5.1715        | -1.92% |
| 12-24 | \$ 5.1293        | -2.72% |
| 12-27 | \$ 5.0882        | -3.5%  |

| 1   | 12-30  | \$ 5.1077 | -3.13% |   |
|-----|--------|-----------|--------|---|
| - 1 | 112 00 | ψ 0.1077  | 0.1070 | 1 |

# OG Fan Token (OG) Price Prediction for 2025-2050



| Year | Yearly Low | Yearly Average | Yearly High |
|------|------------|----------------|-------------|
| 2025 | \$ 4.5564  | \$ 6.9351      | \$ 8.1169   |
| 2026 | \$ 4.6695  | \$ 6.8486      | \$ 7.2652   |
| 2027 | \$ 4.6516  | \$ 6.8769      | \$ 7.3685   |
| 2028 | \$ 6.7531  | \$ 9.0184      | \$ 9.3698   |
| 2029 | \$ 7.4321  | \$ 11.6516     | \$ 12.9445  |
| 2030 | \$ 6.1692  | \$ 10.2785     | \$ 11.6955  |
| 2035 | \$ 8.5971  | \$ 14.1249     | \$ 14.6533  |
| 2040 | \$ 15.0427 | \$ 21.8872     | \$ 22.4211  |
| 2045 | \$ 16.5069 | \$ 26.4671     | \$ 30.1779  |
| 2050 | \$ 20.1628 | \$ 33.0234     | \$ 34.8241  |



**Download App for Android** 

Download App for iOS

# OG Fan Token (OG) Price Prediction 2024

Predictions for the price of OG Fan Token have been mostly good so far in 2024. Some analytics have put the price at \$4.917041, while TradingBeast has even put the price at \$7.583911 by year's end.

## OG Fan Token (OG) Price Prediction 2025

By December of 2025, PricePrediction.net predicts that the price of one OG Fan Token currency would have dropped to \$3.791956, according to their price projection. According to TradingBeast's forecast for the future of OG Fan Token, the price is expected to drop even more, reaching about \$1.66694 by that point. The opposite is true according to WalletInvestor, who consistently forecasts OG Fan Token price increases, with 2025 values estimated at approximately \$5.491.



**Download App for Android** 

**Download App for iOS** 

# OG Fan Token (OG) Price Prediction 2026

Analysts on several platforms have projected values for OG Fan Token ranging from \$4.844 to \$5.792108 in 2026 (WalletInvestor, TradingBeast), while PricePrediction.net has a different viewpoint, suggesting that the price might hit \$1.041746 in December of that year. Overall, the sentiment is still favourable.

## OG Fan Token (OG) Price Prediction 2030

The majority of industry watchers see a dark future for OG Fan Token, with long-term price projections indicating a steep fall by 2030. WalletInvestor drops to \$1.19725, while PricePrediction.net forecasts a price of \$2.6252. TradingBeast predicts that OG Fan Token will be worth \$0.9167 in 2030, indicating that it does not have high long-term expectations.



Download App for Android

**Download App for iOS** 

## **Potential Highs and Lows of OG**

|     | Min       | Average   | Max       |
|-----|-----------|-----------|-----------|
| 1H  | \$ 5.3119 | \$ 5.3389 | \$ 5.3681 |
| 1D  | \$ 5.2341 | \$ 5.3770 | \$ 5.6462 |
| 7D  | \$ 4.7614 | \$ 5.4492 | \$ 6.8750 |
| 30D | \$ 4.6555 | \$ 5.4442 | \$ 7.2756 |

| 90D  | \$ 2.6518 | \$ 5.4571 | \$ 13.6038 |
|------|-----------|-----------|------------|
| 365D | \$ 2.2218 | \$ 4.5806 | \$ 13.6038 |

### **Conclusion**

The preceding study makes it rather evident that OG Fan Token (OG) predictions are highly conflicting. When it comes to the direction of OG prices in the future, opinions vary widely. A number of elements, including announcements, the OG Fan Token projects' innovative technology solutions, the overall crypto ecosystem, the legal status, and so on, will determine the future potential growth. Please remember to DYOR, or do your own research, before putting your money into any cryptocurrency.



Download App for Android

Download App for iOS

# OG Fan Token (OG) Price Prediction: FAQs

#### Is OG Fan Token (OG) a good investment?

Perhaps it is. We must emphasise, though, that projections are not always accurate, so you should always conduct your own due diligence before making an investment.

#### How high can the OG Fan Token go?

By the end of this year, the average price of an OG Fan Token (OG) might be \$9.1363236. In the event of a five-year plan, the coin is anticipated to hit \$8.5254222.

#### In 2034, how much will an OG Fan Token be worth?

OG Fan Token has a remarkable potential to soar to new heights in terms of pricing. It is anticipated that the value of OG would rise. Business analysts and specialised specialists predict that OG Fan Token will reach its peak price of \$10.740496 by 2034.

#### What is the highest expected price for OG in 2024?

By the end of 2024, the price of OG is predicted to have reached its highest point at \$9.3236322.

# Where to Trade Crypto Futures?


You can trade crypto futures on BTCC Now. Over 300 USDT-margined perpetual trading pairs are available for users to trade, including many popular altcoins and meme-coins.

#### Trade crypto futures Now

You can deposit and receive up to <u>10,055 USDT</u> now when you sign up and verify your account on BTCC Every new user gets a **10 USDT** coupon after completing their registration. You will also get an additional **20 USDT** coupon on completing your KYC verification.

Check more details.

GET 10 USDT WELCOME BONUS



**Download App for Android** 

**Download App for iOS** 

#### **About BTCC**

BTCC is a leading cryptocurrency trading platform that is distinguished by its ability to balance the simplicity of use with advanced features. It provides a comprehensive educational program through the BTCC Academy, 24/7 customer support, and robust security to both novices and experts. BTCC is a top choice for digital asset investors due to its emphasis on user contentment, which fosters a secure and informed trading environment across a variety of cryptocurrencies.

BTCC is one of the few exchanges in the market that offers high-leverage options for investors and concentrates extensively on futures trading. Users have access to more than 300 USDT-margined perpetual trading pairs, which encompass numerous prominent altroins and meme-coins. Additionally, the platform has recently implemented spot trading to facilitate novice users who may not be acquainted with futures trading.

- **Established Reputation:** BTCC is one of the oldest and most well-known cryptocurrency exchanges, having been operational since 2011. Its history in the market enhances its credibility and trustworthiness.
- A Diverse Selection of Cryptocurrencies: BTCC allows customers to access and exchange a wide range of digital assets.
- Margin and Futures Trading: BTCC provides margin and futures trading options, allowing customers to expand their trading holdings and potentially increase their profits.
- **Proficient Trading Instruments:** such as real-time market data, trading charts, and technical analysis indicators. These tools can help users make informed trading decisions.
- **Security Measures:** BTCC values security and uses a variety of safeguards to secure customer payments and information. This includes two-factor authentication (2FA) and cold storage of cryptocurrency assets.

#### **BTCC Guide:**

- How to Trade Crypto Futures Contracts on BTCC
- BTCC Guide-How to Deposit Crypto on BTCC?
- What is Crypto Futures Trading Beginner's Guide
- What is Leverage in Cryptocurrency? How Can I Trade at 100X Leverage?
- BTCC Review 2024: Best Crypto Futures Exchange

#### **Crypto Buying Guides:**

- How To Buy Bitcoin (BTC)
- How To Buy Picoin
- How To Buy Ethereum (ETH)
- How To Buy Dogecoin (DOGE)
- How To Buy Pepe Coin (PEPE)
- How To Buy Ripple (XRP)

#### **Crypto Prediction:**

- Ethereum (ETH) Price Prediction 2024, 2025, 2030 Will ETH Reach \$10,000?
- Ethereum Price Prediction 2024, 2025, 2030: How High Can ETH Go in 2024?
- Bitcoin (BTC) Price Prediction 2024, 2025, 2030 Is BTC a Good Investment?
- Ripple (XRP) Price Prediction 2024, 2025, 2030 Will XRP Reach \$1 After SEC Lawsuit?
- Pi Coin Price Prediction 2024,2025,2030 Is Pi Coin a Good Buy?
- Pepe (PEPE) Price Prediction 2024, 2025, 2030 Will PEPE Reach \$1